





Based on 20 years of experience, we defined an AV furniture line that combines popular styles with built-in features that enhance the performance of most audio/video systems.

Choose from a range of styles that fit any decor, and these high quality pieces of furniture quick ship to you fully assembled.

AVBASICS CABINETS



QUALITY CONSTRUCTION

Solid, high-quality, fully assembled cabinets with premium hardware.



IR PASS-THRU

Remote-friendly glass doors allow pass-thru, remote control of electronics.



WIRE MANAGEMENT

Removable rear panels and cable raceways allow for easy management and concealment of cables.



VENTILATION

Built-in ventilation louvers keep gear cool to ensure optimal performance.



QUICK SHIP

Ships fully assembled within 3-5 days.





TRADITIONAL TIMELESS AMERICAN CLASSIC

This classic American style in Matte Black or Warm Cherry fits comfortably in almost any decor. Framed wooden doors with integrated mullions and glass panes complete the aesthetic.









5031

6626

Overall dimensions: 50"W x 31"H x 22.5"D

1270 x 787 x 571mm

Interior: includes two adjustable shelves

Upper opening:

43"W x 6.8"H x 19.3"D

1094 x 174 x 492mm

Door (each bay):

19.25"W x 16.6"H x 18"D

489 x 421 x 457mm

 Capacities:
 TV's up to 55"

 Top:
 100 lbs. (45kg)

 Upper opening:
 75 lbs. (34kg)

 Each interior shelf:
 50 lbs. (23kg)

Overall dimensions: 66"W x 26"H x 20"D 1676 x 660 x 508mm

Interior: includes six adjustable shelves

Outer doors (each bay): 19.3"W x 20.75"H x 16.5"D

490 x 527 x 419mm

Center door: 19"W x 20.75"H x 16.5"D

482 x 527 x 419mm

50 lbs. (23kg)

Capacities: TV's up to 75"

Each interior shelf:

Top: 200 lbs. (90kg)





CONTEMPORARY

This sleek, sophisticated design features recessed glass top and cabinet door fronts complemented by thick, wooden side panels in a Wenge Espresso finish.



Overall dimensions: 72"W x 24"H x 20"D

1829 x 610 x 508mm

Interior: includes two adjustable shelves

Center opening: 28"W x 8"H x 18.8"D 710 x 203 x 477mm

Center flip-down door: 28"W x 9.75"H x 18.8"D 710 x 247x 477mm

Outer door (each bay): 20"W x 19"H x 18"D

508 x 482 x 457mm

TV's up to 80" Capacities:

Top: 200 lbs. (90kg) 50 lbs. (23kg) Upper opening: Each interior shelf: 50 lbs. (23kg)





TRANSITIONAL SHAKER STYLE, MODERNIZED



Light and airy, designed to house today's electronics. High legs, open framed Smoked Glass Doors and wide speaker cavity with drawer in Light Cherry finish.

7126

Overall dimensions: 71"W x 26"H x 21.25"D

1804 x 660 x 540mm

Interior: includes two adjustable shelves

Center opening: 20.6"W x 8.8"H x 15.75"D

522 x 223 x 401mm

Center Drawer: 18.9"W x 6.77"H x 15.43"D

480 x 172 x 392mm

Outer door (each bay): 20.6"W x 17.6"H x 17.5"D

523 x 447 x 445mm

Capacities: TV's up to 80"
Top: 80 lbs. (36kg)
Upper opening: 30 lbs. (14kg)

Each interior shelf: 20 lbs. (9kg)









TRANSITIONAL

Subdued, with nice character and details. Finger pulls add to a very clean look, and wide center opening accommodates large speakers. Medium Walnut or Black Oak finish.

SDAV5

Overall dimensions: 72"W x 25"H x 21"D

1829 x 636 x 533mm

Interior: includes two adjustable shelves

Center opening:

26.4"W x 8.2"H x 17.1"D 670 x 208 x 435mm

Center Drawer:

22.87"W x 6.77"H x 15.43"D

581 x 172 x 392mm

Outer door (each bay): 20.7"W x 17"H x 18.5"D

526 x 432 x 469mm

Capacities: TV's up to 80" Top: 80 lbs. (36kg)

Upper opening:

Each interior shelf:

30 lbs. (14kg) 20 lbs. (9kg)





CONTEMPORARY COMFORTABLE, MODERN DESIGN

Nicely proportioned, simple geometric, mid century modern shape with Black Smoked Glass Sliding Doors across entire front. Medium Walnut finish.

6426

Overall dimensions: 64"W x 26"H x 21.25"D

1625 x 667 x 540mm

Interior: includes three adjustable shelves

Each Bay: 20.2"W x 18.25"H x 17"D

513 x 464 x 433mm

Capacities: TV's up to 70"

Top: 80 lbs. (36kg)

Each interior shelf: 20 lbs. (9kg)







TRADITIONAL

Big, tall and roomy, perfect for today's electronics. Full-width center enclosure accommodates larger speaker bars. Warm Cherry finish with Smoked Glass Doors.

Overall dimensions: 66"W x 29"H x 20"D

1678 x 739 x 508mm

Interior: includes three adjustable shelves

Center opening: 5.12"H x 59"W x 16"D

130 x 1500 x 410mm

Outer door (each bay): 19.4"W x 16.38 H x 16.1"D

492 x 416 x 410mm

Capacities: TV's up to 75"

Top: 60 lbs. (27kg) 30 lbs. (14kg) Upper opening: Each interior shelf: 20 lbs. (9kg)

The **TC3** offers comfort, style and value. Proper ergonomic design, generous padding and quality materials ensure maximum comfort that performs over time.

This **motorized recliner** will please every member of the family, ensuring total comfort hour after hour while enjoying favorite movies and sporting events. The cup holders add a convenient place for any hot or cold beverage.

AVBASICS THEATER SEATING



MECHANISM

Electric Motorized Recliner, 110v. In-arm control on end arm seats and wired remote on center seats.



COVER MATERIAL

Upholstered in 100% black bonded leather. It is soft and easy to care for leather, which is excellent for everyday use and ideal for families and pets.



QUICK SHIP & ASSEMBLY

Enjoy your furniture sooner than later. AV Basics Seating are in stock and ready to ship from Connecticut. Easy Clip Assembly.



WARRANTY

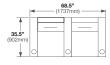
Limited three year non-transferable warranty on frame, springs & recline mechanism, one year on electrical components and all cover material.







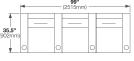




TC3/P/BL/BK/21S



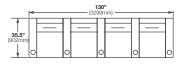
TC3/P/BL/BK/**21W**





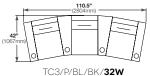


TC3/P/BL/BK/42S



TC3/P/BL/BK/**43S**

TC3 THEATER SEATING







Furniture Shaped By Your Needs®

SALAMANDER CUSTOM



For twenty years, Salamander Designs has been passionate about designing and manufacturing innovative, high-quality and customizable entertainment furniture. As an award-winning industry leader, we build furniture that is shaped by your needs.

Creating functional furniture that seamlessly integrates your lifestyle with today's technology is our mission. We consider our design philosophy to be the perfect fusion of visual design, functional engineering and solid craftsmanship.





Furniture Shaped By Your Needs®

See Salamander's entire line of exceptional AV Furniture, Entertainment Seating, TV Mounts and Advanced Accessories at **SalamanderDesigns.com**.

Our products offer such high levels of customization that everyone can get exactly what meets their needs.